Onondaga Community College
Fall 2012
Fast Facts

Credit Students

	Number	Percent
Full-Time/Part-Time		
Full-time	6719	51.6%
Part-time	6299	48.4%
Total	13018	
Gender		
Male	6288	48.3%
Female	6730	51.7%
Total	13018	
Race/Ethnicity		
White	9333	71.7%
African American	1494	11.5%
Asian	288	2.2%
Native Hawaiian or Pacific Islander	12	0.1%
American Indian or Alaska Native	195	1.5%
Unknown	813	6.2%
Hispanic	569	4.4%
Multiple Races	250	1.9%
International	64	0.5%
Total	13018	
Matriculation		
Matriculated	8884	68.2%
Non-Matriculated	4134	31.8%
Total	13018	

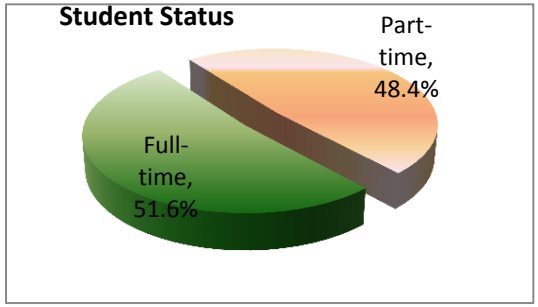

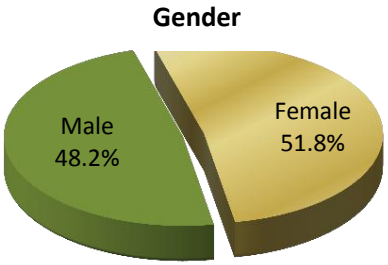

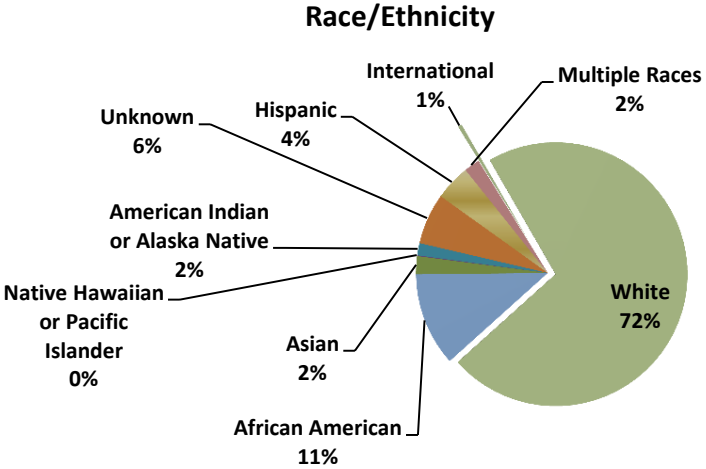

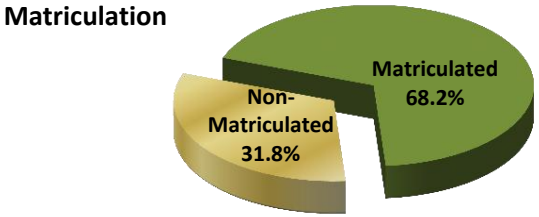

Onondaga Community College
Fall 2012
Fast Facts

	Number	Percent
Degree Seeking		
Associate Degree	13018	100.0%
AAS	2359	18.1%
AA	3316	25.5%
AS	3031	23.3%
Certificate	178	1.4%
Not in a Program	4134	31.8%
Total	13018	
Educational History		
First Time	3043	23.4%
Transfer	605	4.6%
Continuing/Returning	6683	51.3%
Concurrently in High School	2687	20.6%
Unknown	0	0.0%
Total	13018	
County Residency		
Onondaga	9973	76.6%
Oswego	993	7.6%
Madison	326	2.5%
Cayuga	274	2.1%
Cortland	100	0.8%
Other NY Counties	1267	9.7%
Outside NY State	17	0.1%
Foreign Country	64	0.5%
Unknown County	4	0.0%
Total	13018	

	Number	Percent
Age Ranges		
21 and under	8260	63.5%
22-29	2617	20.1%
30-49	1730	13.3%
50+	402	3.1%
Unknown	9	0.1%
Total	13,018	100.0%

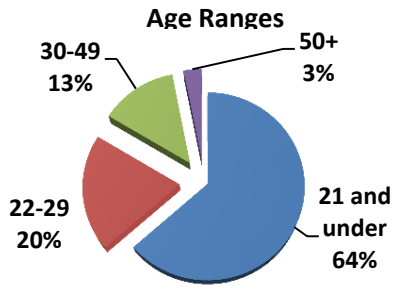

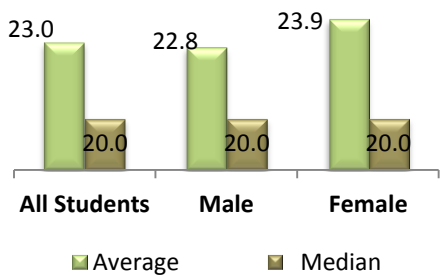

	Average Age	Median Age
All Students	23.0	20.0
Male	22.8	20.0
Female	23.9	20.0